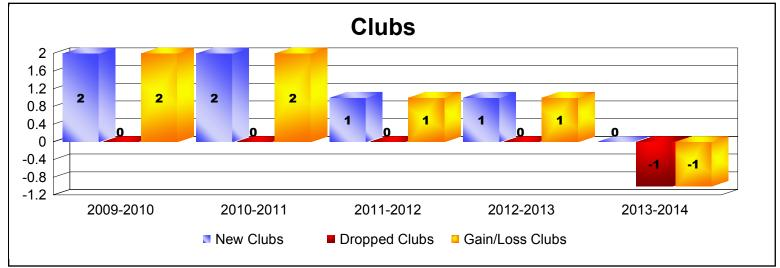
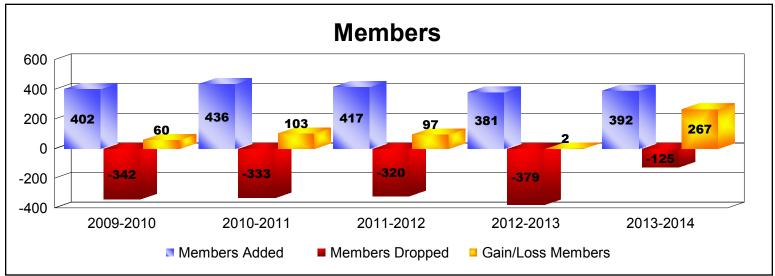
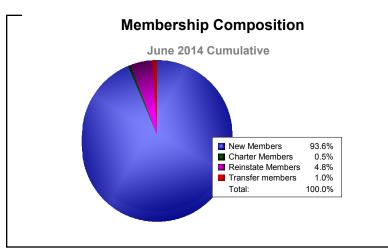
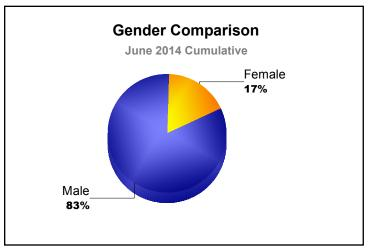
District 300B1 As of June 2014 Cumulative

Year	New Clubs	Dropped Clubs	Gain/ Loss Clubs	New Members	Charter Members	Reinstate Members	Transfer Members	Total Member Added	Total Members Dropped	Gain/ Loss Members
2009-2010	2	0	2	303	60	35	4	402	-342	60
2010-2011	2	0	2	338	67	30	1	436	-333	103
2011-2012	1	0	1	330	39	46	2	417	-320	97
2012-2013	1	0	1	334	32	13	2	381	-379	2
2013-2014	0	-1	-1	367	2	19	4	392	-125	267
Average	1	0	1	334	40	29	3	406	-300	106









MBR0065 Page 1 of 1 9/2/2014 12:30:08PM